

## Instructions for apprentices: Applying online for unemployment benefits

This document is intended to help you through questions in the application that often are confusing in situations that include apprenticeships.

Go to <u>esd.wa.gov</u> and log into your eServices account. Another <u>userguide</u> can help you through the process of creating an eServices account if you don't already have one.

NOTE: You must use a desktop or laptop computer to apply for benefits. You can't apply using a mobile device.

1. Select **Apply for benefits** or **Submit an application** to start. One of the two links will appear, depending on if you have applied for benefits before.



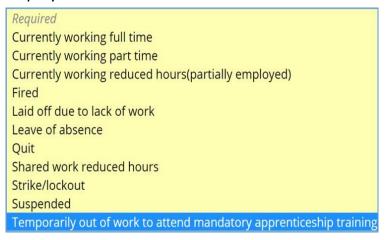
**2.** Follow the directions on each page to complete the application.

NOTE: Fields with an orange triangle in the corner are required.

3. When you get to the **Employer details** page, employers you worked for or who reported earnings for you during your base year will display, one at a time. If an employer is listed that you did not work for, select **I did not work for this employer**.

What date did you start working for this employer?  What date did you last physically work for this employer?  Why did you separate from this employer?  Have you applied for or are you receiving retirement pay from this employer?  What was your average gross income for this employer?  Required  Per Hour Week Month Year	mployer's name				I did not	work fo	r this emp	loyer	
Why did you separate from this employer?  Have you applied for or are you receiving retirement pay from this employer?  What was your average gross income for this employer?  Required  Per Hour Week Month Year	Address What date did you	start working for this employer?	Required	J				=	
Have you applied for or are you receiving retirement pay from this employer?  What was your average gross income for this employer?  Required  Per Hour Week Month Year	What date did you	last <i>physically</i> work for this employer?	Required					<b>E</b>	
What was your average gross income for this employer?    Required   Per   Hour   Week   Month   Year	Vhy did you separ	rate from this employer?	Required					▼	
	lave you applied	for or are you receiving retirement pay from th	his employer?		Yes		No		R
	What was your ave	erage gross income for this employer?	Required	Per	Hour	Week	Month	Year	
How many hours a week did you work, on average? Required	How many hours a	a week did you work, on average?	Required						

Answer all the questions for each employer you did work for. For the question, **Why did you separate from this employer?** a drop-down menu displays.



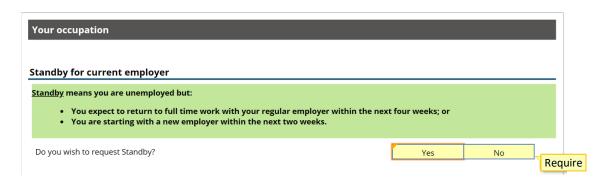
Select temporarily out of work to attend mandatory apprenticeship training if that is the case.

Select **Quit** if you quit working for this employer to start apprenticeship training.

**Note:** If you select **Quit**, we'll send you a questionnaire about your separation. Complete it as soon as possible. When we receive it, we'll decide if you are allowed or denied unemployment benefits. This may take several weeks.

While you're waiting for the decision, continue submitting weekly claims for each week you want to receive benefits.

4. **Note about standby:** If you request to be on standby, we require you to be available for all hours of work offered by your regular employer. If you're attending apprenticeship training, you probably are not available for those hours. If you are not, you should answer **No** to this question.



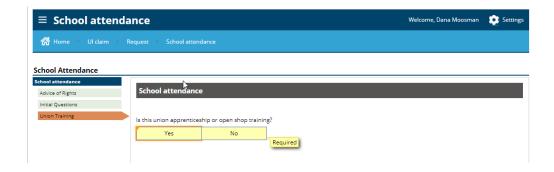
5. The classroom portion of your apprenticeship training is considered school or training. If you are currently in this part of your training or will start it soon, you should answer **Yes** to this question. We will send you a questionnaire to tell us more about details your training program.



6. Attending apprenticeship training is a requirement for your work. So, what we really need to know on this screen is if you are able and available to attend your training. Unless you are sick or otherwise unable to work or attend training, you should answer **Yes**.



- 7. After you submit your application, the system will notify you that we need more information about your school attendance. It will send you an online questionnaire.
  - Log back into your account and complete the questionnaire regarding your apprenticeship training.
- 8. **Note:** The screen below is the School attendance page of the questionnaire. Union apprenticeship means you are required to join a union for your apprenticeship. Open shop training means you don't have to join a union.



9. Complete the rest of the questionnaire and submit by the date indicated.